ADARSH VIDYALAYA MOWA HOLIDAY PRACTICE WORK / SKILL DEVELOPMENT ACTIVITIES (2024-25) CLASS – II

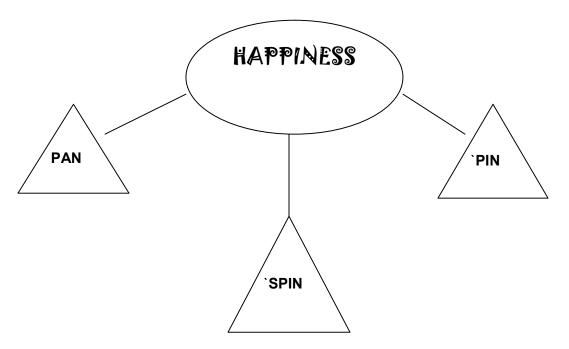
General Note:

- 1. All the assigned work will be assessed and graded.
- 2. All vacation Practice work need to be done in class work copy.
- 3. Assessment of reading will be done in every exam.
- 4. Students should learn Hindi and Sanskrit pledge.
- 5. Parents are requested to:
 - Spend time & have meals together with your ward.
 - Motivate your ward to inculcate the habit of "READING HINDI & ENGLISH Literature (Newspaper, Comics etc.)
 - Allow them to be independent (age wise) in their daily tasks like:
 - > Arrange shelves
 - > Washing their own plates
 - ➤ Watering plants & weeding Garden
 - ➤ Hang/fold clean clothes
 - > Dust furniture
 - ➤ Do simple mending (hems, buttons, etc.)
 - > Shop for groceries with list
 - Include your ward while preparing monthly budget.
 - Share your family history & your childhood memories with them

SUBJECT- ENGLISH

- Make any five flash cards of action words : Action words reading, jumping, drinking, clapping, skipping etc.
- II. Write any 5 games that you played during holidays' and paste pictures of it.
- III. Vocabulary Hanging

Cut a big circle on an A3 sheet write a big word on it for example <u>HAPPINESS</u> and illustrate it. Now make as many small words as you can from the letters of the big word for example pin, spin, etc. And write each word on small decorative cut outs of any shapes from another A4 sheet attach these cut outs to the big circle using ribbon. You can use your creativity to make a vocabulary hanging attractive.



- IV. Read English newspaper / story books daily.
- V. Revise all the work done till date.

SUBJECT - EVS

- 1. Paste a calendar of the year 2024. Colour the months having 5 Monday's in 'Yellow' and the months having 5 Thursday's in "Pink" colour.
- 2. Make a model of a house of any 2 animals and also place that animal figure inside the model. (By using Craft Paper)
- 3. Draw or Paste the pictures of any 5 sources of water and write their names.
- 4. Read and learn all the exercises till date.

SUBJECT-MATHEMATICS

1. Write the missing numbers.

1									10
		13							
21				25					
	32							39	
					46				50
			54						
61						67			
		73					78		
				85					90
91					96				100

- 2. Write the number names.

 - a) 46-____ c) 95-____ b) 28-___ d) 87-____
- 3. Expand the following numbers:
 - a) 58 =_____
- c) 86 =_____
- b) 25 =____
- d) 74 =_____
- 4. Write the following in numerals:
 - a) 2 tens 3 ones=_____ c) 6 tens 9 ones=____

 - b) 5 tens 5 ones=_____ d) 7 tens 0 ones = _____
- 5. Write the numbers that comes before.
 - a) ____ 37
 - b) ____ 74
 - c) _____ 88
- 6. Write the numbers that comes in between.
- a) 79 ____ 81
- b) 44 ____ 46
- c) 28 ____ 30
- 7. Put the correct symbol (< ,> , =).
 - a) 25 ____ 34
- c) 79 _____81
- b) 42 ____ 28
- d) 19 ____ 17

8. a) Arrange the following numbers in ascending order.

30 , 21 , 43 , 29 , 6

Ans:-____

b) Arrange the following numbers in descending order.

Ans:-_____

9. Write down the position of the given month.

SNo.	Month	Ordinal Number	Ordinal Number
			Name
a)	February	2nd	Second
b)	April		
c)	June		
d)	July		
e)	December		
f)	October		

10. Learn and write the tables from 2 to 5 and 10. (Twice)

SUBJECT: INFORMATION TECHNOLOGY

- 1. What is machine?
- 2. Draw or paste picture of different types of computer you have seen.
- 3. What are the features of a computer?
- 4. Draw a well labeled diagram of computer.
- 5. Collect and paste picture of people working on computer in various place.

SUBJECT: HINDI

वाचन कार्य

- 1. कविता "-सूरज आया" पढना एवं याद करना |
- 2. कहानी "-अपना घर है सबसे प्यारा" पढना एवं प्रश्नोत्तर याद करना।

लेखन कार्य -

- 1. भाषा के कितने प्रकार होते हैं ?उनके नाम लिखिए
- 2. भारत की राजभाषा क्या है ?
- 3. हम सबको आलस त्यागकर क्या करना चाहिए?
- 4. अपना घर सबको प्यारा क्यों लगता है ?दो वाक्य लिखिए
- 5. पाठ्य पुस्तक से दो पेज सुलेख लिखिए |

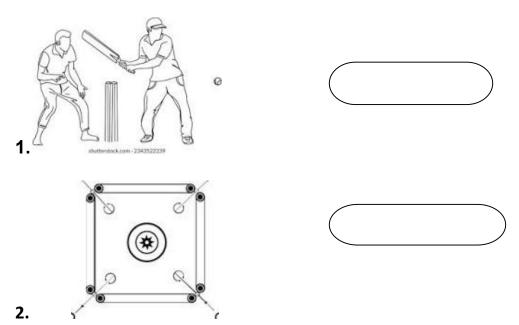
रचनात्मक कार्य

- 1. बगीचे का चित्र बनाकर उसके बारे में पाँच लाइन लिखिए
- 2. त से तितली बनती है ,तितली का चित्र बनाकर उसके बारे में तीन लाइन लिखिए |

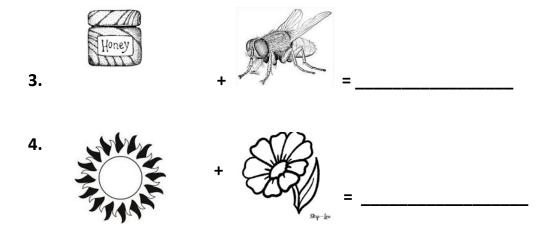
- 3. कबाड़ का जुगाड़ घर में पड़ी खाली बोतल ,डिब्बे ,बेकार बर्तन ,आदि में पौधे लगाएँ (स्कूल में मँगवाने पर पौधा लेकर आना है)
- 4. ग्रीष्म ऋतु में पाए जाने वाले फलों के नाम चित्र सहित चिपकाएँ ।

SUBJECT: GENERAL KNOWLEDGE

I. Identify the games and write "I" for indoor games and "O" for outdoor games.

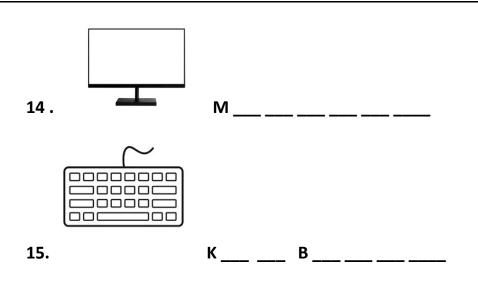


II. Join the name of the two pictures to make the name of the third one.



- 5. Make a beautiful scenery with basic geometry shapes like Square, Rectangle, Triangle and Circle.
- 6. Sow a seed of any plant in a small pot and water it regularly by yourself and bring it to school.
- 7. Paste any 5 things we get from the nature in your G.K activity copy.

III.	Write a suitable action word for the given pictures:-
8.	
9.	
10 .	
IV.	Who am I?
	I am a signal that tells you to stop. Who am I? I am a signal that indicates you can proceed with caution. Who am I?
	Tanna organia and managed year can proceed a non causian and and an
V.	Complete the words:
13. \	M



CURRENT AFFAIRS

- 16. Who is the present Prime Minister of India?
- 17. Who is the present President of India?
- 18. What is the full form of IPL and write which is your favorite team?
- 19. Who is the education minister of Chhattisgarh?
- 20. Which is the most spoken language in the world?

SUBJECT:DRAWING

Complete the page numbers 3 to 8 of ABCD Book.