

ADARSH VIDYALAYA. MOWA HOLIDAY HOMEWORK (2025–2026) CLASS- NURSERY

Let the warmth of summer awaken the fire within you—create, explore, dream, and grow. This holiday, let your talents bloom like never before.

Summer is not just a break from the classroom; it's a beautiful season of self-discovery. Whether it's painting a canvas, penning down thoughts, solving puzzles, or learning a new skill—every little effort adds to the masterpiece that is you.

So take this time to nurture your passions, challenge yourself, and come back stronger, brighter, and more confident. Remember, the journey of growth doesn't pause—it transforms.

NOTES







The teachers are trying to encourage the children to use simple words, phrases and sentences like. Parent's are requested to use and teach them daily.

- May I come in Ma'am?
- May I drink water?
- May I go to the toilet/ washroom?
- I am feeling hungry.
- I am feeling thirsty.
- Please sharpen my pencil.
- Please give me a pencil.
- Please give me an eraser. Etc...

Children can be encouraged to use simple words and sentences at home also. For example:

- Mom, please give me something to eat.
- Please give me a glass of water.
- Please trim my nails.
- Please tell me a story.
- Can I watch T.V.?
- Can I go to the park?
- I am feeling sleepy.
- Please buy me a toy.
- Please give me a book.
- Please comb my hair.

Use of Magic words like EXCUSE ME, SORRY, THANKS, PLEASE. Etc... Wishing parents and elders - Good morning, Good afternoon, Good evening, Good night. Etc...







Addressing people properly

-Hello Uncle / Aunty How are you?

You can also train them to follow simple instruction like – Please open the door, Please close / shut the door, Please eat your food, Please drink your milk, Please go to sleep, Please don't watch T.V and mobile too much, Please brush your teeth, Please do your work. Etc. If we, as the teachers and the parents make a sincere effort and pay Attention to the above mentioned points we can help our children to learn to understand and speak English from this age.

Please practice the following conversation.

- What is your name?
- · What is your mother's name?
- · What is your father's name?
- \cdot Where do you live?

Ans: I live in Raipur.

 \cdot What is the name of your school?

Ans: Adarsh Vidyalaya Mowa.

- · What is the contact number of your father/mother?
 - Enrich your vocabulary.

Come, sit, stand, go, drink, catch, read, drive, hit, clap, cry, laugh, eat, hop, clean, dance, jump, fly, comb, open, close, pull, push, walk, read, play, stop, write, sleep, sneeze, wash, turn, mop, look, cook.

Note: Take the print out of the work sheet (in A4 size) and complete the activities given below and submit to the class teacher on re-opening day of school in an envelop folder.








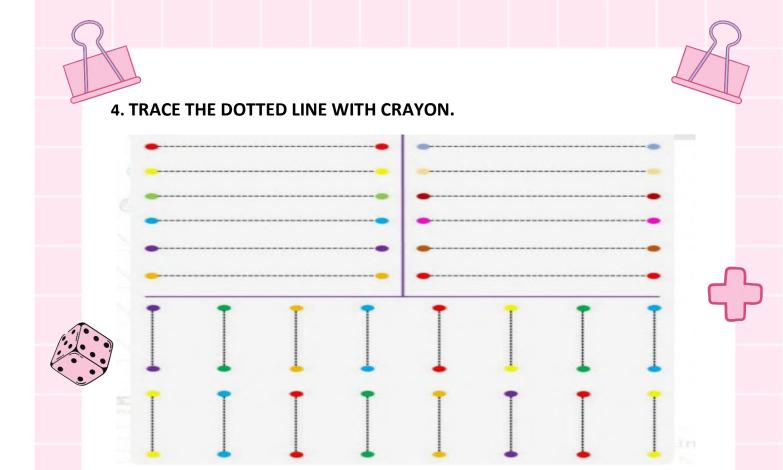


2. TRACE AND COLOUR THE PICTURE.



3. USE CRAYONS TO TRACE THESE LINES.





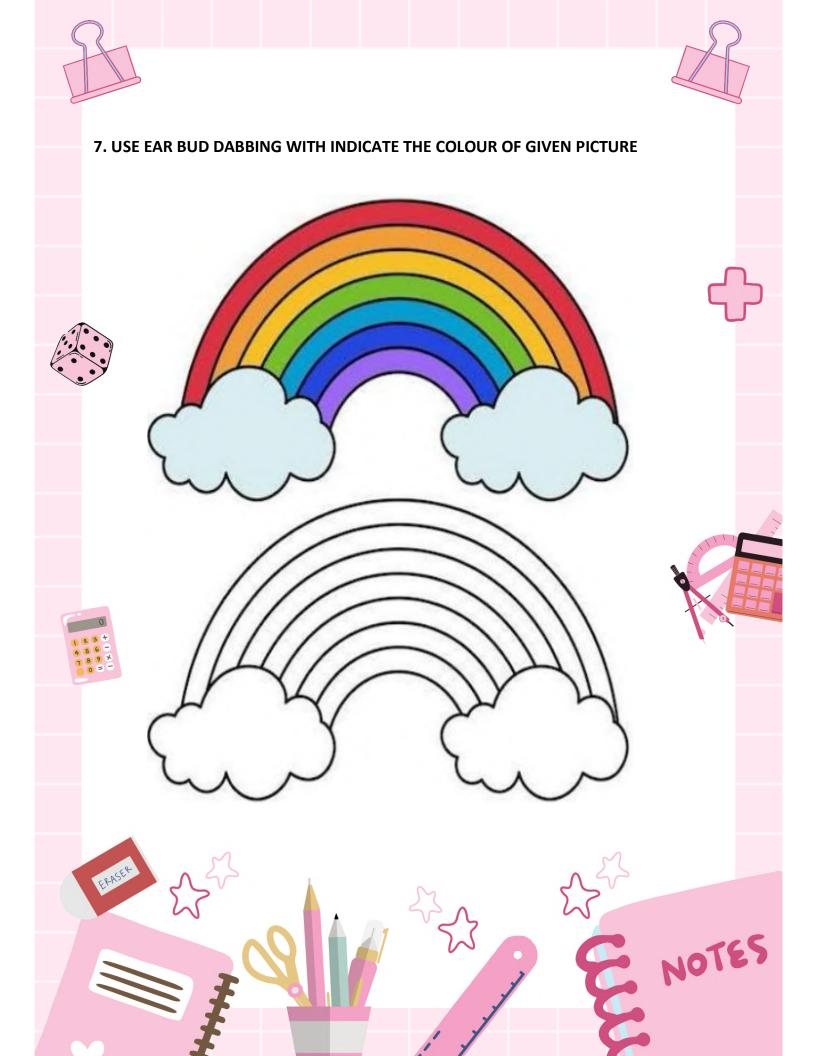
5. TRACE THE LINES FROM LEFT TO RIGHT TO HELP EACH INSECTS REACH ITS HOME.






6. TRACE AND COLOUR THE WATERMELON AS INDICATED.







8. COLOUR THE BALLONS AS INDICATED.





9. CIRCLE THE HEALTHY FOOD. CROSS OUT THE UNHEALTHY FOOD.






10. TEAR AND PASTE YELLOW CRAFT PAPER WITH THE BANANA AND IN STRAWBERRY RED COLOUR CRAFT PAPER.









ENVIRONMENTAL STUDIES

Dear Parents & Students,

Enjoy your holidays with these fun learning activities. Complete them and submit after the vacation.



	Activity Name	Description
1	DIY Healthy Plate	Parents help Children paste healthy
		food pictures on a paper.
	Nature Collage	Collect leaves and flowers, paste them on paper.
	Self-Love Affirmation Chart	Say 'I am happy, I am Kind' daily.
	Plant a Seed	Grow a mustard or coriander plant in a small cup and name it.
	Clean hands poster	Paste pictures of handwashing steps.

NOTES