

ADARSH VIDYALAYA. MOWA HOLIDAY HOMEWORK (2025–2026)

CLASS- PP-I

Let the warmth of summer awaken the fire within you create, explore, dream, and grow. This holiday, let your talents bloom like never before.



Summer is not just a break from the classroom; it's a beautiful season of self-discovery. Whether it's painting a canvas, penning down thoughts, solving puzzles, or learning a new skill—every little effort adds to the masterpiece that is you.

So take this time to nurture your passions, challenge yourself, and come back stronger, brighter, and more confident. Remember, the journey of growth doesn't pause—it transforms.





NOTES

NAME OF STUDENT :

The teachers are trying to encourage the children to use simple words, phrases and sentences like. Parent's are requested to use and teach them daily.

- May I come in Ma'am?
- May I drink water?
- May I go to the toilet/ washroom?
- I am feeling hungry.
- I am feeling thirsty.
- Please sharpen my pencil.
- Please give me a pencil.
- Please give me an eraser. Etc...

Children can be encouraged to use simple words and sentences at home also. For example:

- Mom, please give me something to eat.
- Please give me a glass of water.
- Please trim my nails.
- Please tell me a story.
- Can I watch T.V.?
- Can I go to the park?
- I am feeling sleepy.
- Please buy me a toy.
- Please give me a book.
- Please comb my hair.

Use of Magic words like EXCUSE ME, SORRY, THANKS, PLEASE. Etc... Wishing parents and elders – Good morning, Good afternoon, Good evening, Good night. Etc...



NOTE

Addressing people properly

-Hello Uncle / Aunty How are you?

You can also train them to follow simple instruction like – Please open the door, Please close / shut the door, Please eat your food, Please drink your milk, Please go to sleep, Please don't watch T.V and mobile too much, Please brush your teeth, Please do your work. Etc. If we, as the teachers and the parents make a sincere effort and pay Attention to the above mentioned points we can help our children to learn to understand and speak English from this age.

Please practice the following conversation.

- A
- What is your name?
- · What is your mother's name?
- · What is your father's name?
- \cdot Where do you live?

Ans: I live in Raipur.

· What is the name of your school?

Ans: Adarsh Vidyalaya Mowa.

- · What is the contact number of your father/mother?
 - Enrich your vocabulary.

Come, sit, stand, go, drink, catch, read, drive, hit, clap, cry, laugh, eat, hop, clean, dance, jump, fly, comb, open, close, pull, push, walk, read, play, stop, write, sleep, sneeze, wash, turn, mop, look, cook.

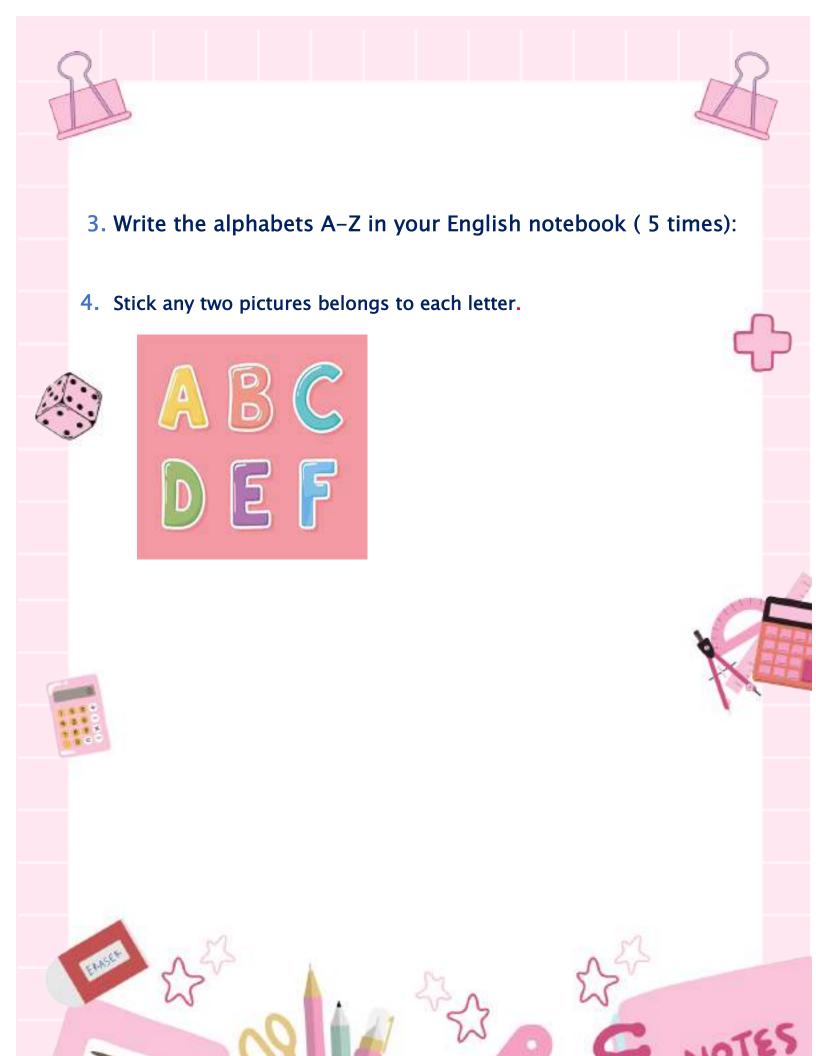
Note: Take the print out of the work sheet (in A4 size) and complete the activities given below and submit to the class teacher on re-opening day of school in an envelop folder.



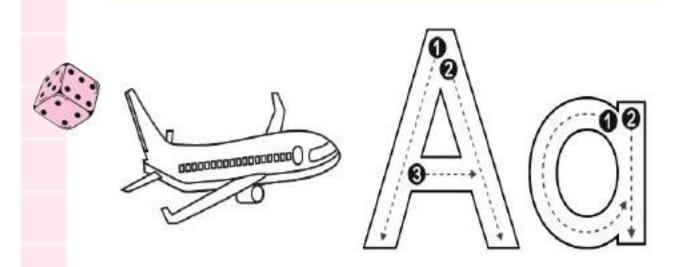
<u>ENGLISH</u>

- 1. Learn the rhymes (All for kids rhymes Page no. 4,6,8,10)
- 2. Read and learn the given Phonic Chart

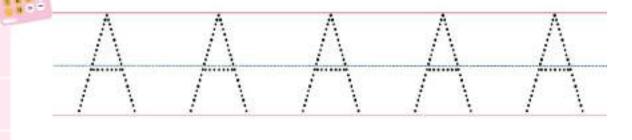
		SOUL		
Alphabato	honic Vocabula sound	Y Alphabate	Phonic sound	Vocabulary
Aa says	रे 🍯 Appl	e Nn says	न 🦉	Nest
Bb says	ब 💭 Ba	OO says	ओ	💡 Owl
CC says	क 🎇 Са	at Pp says	ч 🄊	Parrot
Dd says		g Qq says		-
Ee says		^g Rr says		Rose
Ff says	फ 🍂 Fis	and the second sec		Same .
Gg says	ग न्यू Goa	at Tt says	ਟ 🍊	Tiger
Hh says	ह Mors	e Uu says	अ 🕺	Unicorr
Ii says	इ 🍯 Ir	nk VV says	व 🏹	📚 Van
Jj says	ज 🍸 Joke	er WW says	ă	Watch
Kk says	क 🌪 Kit	e XX says	एक्स	X-mas tree
LI says	ल 🐙 Lio	n Yy says	य 뾧	yy Yak
Mm says	म 🤶 Mang	o Zz says	ज़	Zebra




5. Trace the letter Aa and colour it.



A is for airplane







HINDI

<u>मौखिक:</u>

प्रश्न 1) क-से ज्ञ तक पढ़ कर याद कीजिए।

कबूतर करता गुटर गूँ, खरगोश के सिर में खुजली क्यूँ? गमले में हैं सुन्दर फूल, घड़ी कहे जाओ स्कूल। चना चबाकर खाओ खूब, छतरी तानो जब हो धूप। जल में जाता बड़ा जहाज, झर-झर झरने की आवाज। टमाटर देखो गोल-मटोल, ठठेरा बनाये बर्तन गोल। डॅमरू बोला डम-डम-डम, टॅम-टमा-टम बाजे दोल। तबला बोले तक-तक-धिन, थपकी देती माँ हर दिन। देही, मलाई खा गई बिल्ली, धनिया, मटर चले अब दिल्ली। नेल का पानी बरफ की सिल्ली, पतंग उड़ी पीली-आसमानी। फल लेकर आयी है नानी, बकरी पी गई सारी पानी। भवन बना है आलीशान, मछली की है पानी में जान। यज्ञ हवा को करता शद्ध, रथ पर राजा करते युद्ध। लड़की लड्डू-पूडी खाती, वन की छाया मन को भाती। शलजम, मूली, गाजर खाओ, घटकोण का चित्र बनाओ। सरसों के हैं पीले फूल, हवा चली तो उड़ गई धूल। क्षमा करो प्रभु बालक जान, त्रियम्बक का मन्त्र महान। ज्ञानी यही दिलाते याद, समय करो न तुम बर्बाद।

प्रश्न 2) निम्नलिखित कविताएँ पढकर याद कीजिए । पाठ्यपुस्तक "गुनगुन" में से

पेज नं 2 से 4

- सड़क ।
- सर्कस ।
- मेरा बस्ता ।





<u>लिखित</u>: प्रश्न-1 अ से अ: तक स्वर याद करके हिंदी कॉपी में 5 बार लिखिए | प्रश्न 2 अभ्यास कार्य पूरा कीजिए। पाठयपुस्तक- ''हिन्दी B व्यंजन'' में पेज नं 4 से 6 प्रश्न-3 चित्र देखकर पहला अक्षर लिखिए |

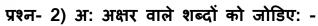


<u>क्रियाकलाप</u>

प्रश्न-1) वर्णों से चित्रों की जोड़ी मिलाइए |









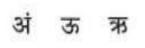


प्रश्न- 3) संबंधित अक्षर पर गोला लगाइए:-















आ 羽 ए





उ


अः






ক ਤ इ





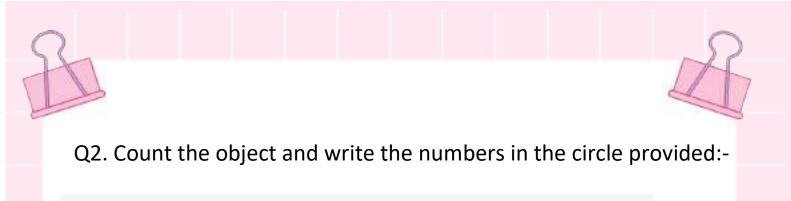




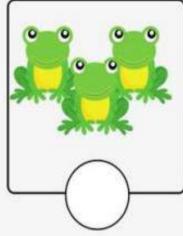
OTES

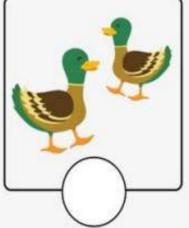
MY FAVORITE BOOK IS:

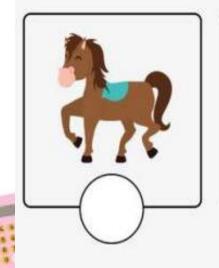
5.7

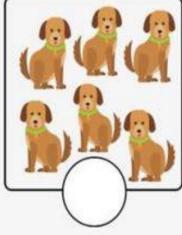


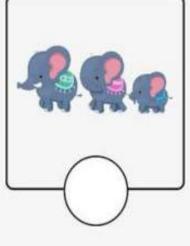








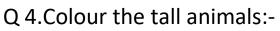






Q3. Count objects given on right side and match with correct number:-







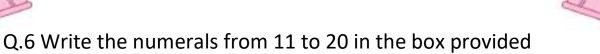
Q5. Write the numerals from 1 to 10 in the box provided against

the numbers:-

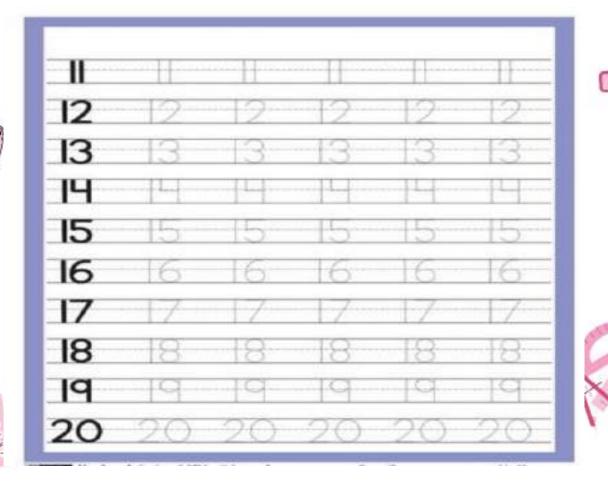
Trace Numbers (1-10)







against the numbers:-



NOTE:

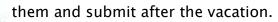
- Take the print out of the worksheet and do it.
- Write and learn numerals 1-20 (5 times) in your Mathematics
 note book.





Dear Parents & Students,

Enjoy your holidays with these fun learning activities. Complete





Activity Name	Description	
My Healthy Food Art	Draw and color 5 healthy foods.	
My Favorite Weather	Create a weather chart with diagrams.	
Clean Hands Poster	Paste pictures of handwashing steps.	
Self-Love Affirmation Chart	 I am kind to animals. I eat healthy food. I wash my hands before eating. I help my parents. 	K
Storytelling with Puppets	Use socks or paper puppets to tell a nature story.	
Plant a seed	Grow a mustard or coriander plant in a small cup and write your name on it .	